



### Cetera 60' Main Data

Shipyard Cetera

Naval Architect Francesco Guida

Exterior Design Guida Design + Engineering Interior Design Guida Design + Engineering

### **CLASSIFICATION**

The Yacht has been designed and will be built complying with RINA regulations and in compliance with the EU provisions 94/25/CE, as amendment EU provisions 2003/44/CE. The certificate issued is the EU declaration of conformity in regards to plan category B module B. Cetera 60 is rated for a max. capacity of 12 people.

#### **KEY FACTORS**

- · Sea Level Beach Club Style Cockpit
- Double height skylighted Main Lobby (connecting two Decks)
- · Owner + Guest cabins w/full height panoramic windows
- · Silent Main Deck
- · Fore Main Deck Cockpit for living and dining
- · Openable Upper Deck w/american style galley and unexpected Dining Area for 8
- · Crew Quarter spaces comparable to larger category of yachts
- · Huge Technical Compartments + Storage

#### **MAIN DATA**

Model	
Type	Motor Yacht
	Planing Hull
Hull Construction	GRP
Main Deck Construction	GRP
Overall Length	18.28m/60ft
	15.74m/51.64ft
Maximum Beam	5.48m/18ft
Maximum Draft	1.30m/4.27ft
Displacement	27t
Fuel	1.500
Fresh Water	6001
Grey Water	2801
Black Water	2801
Main engines	n.2 Volvo Penta IPS 700
	20knots
Maximum speed	23knots
Generator	13,5 kW 50 Hz KOHLER
	60.000 BTU/H
	avit 500 Kg/1.100 lbs
	2.55m/8.37ft
Accomodation	3 cabins+3 bathrooms+crew

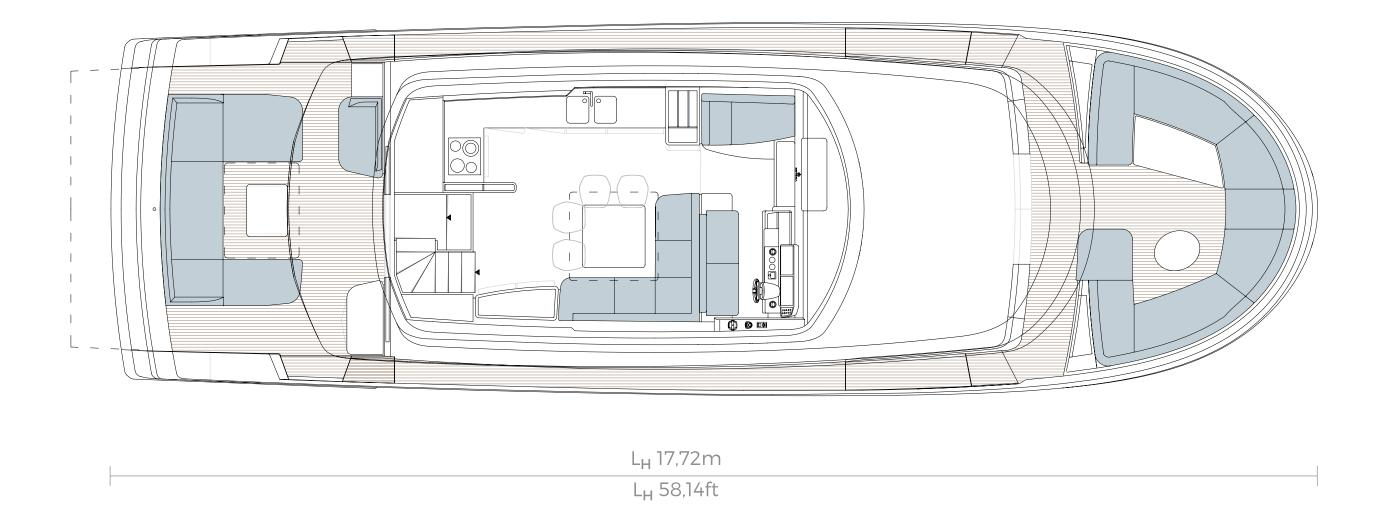
### **LAYOUT**

- **Lower Deck** · Engine Room
  - · Hydraulic System
  - Tanks + Storage
  - Electrical System
  - · Crew Accomodation for 2
  - · Crew Bathroom + separate Shower
  - Generator
  - Chain Locker

#### Main Deck

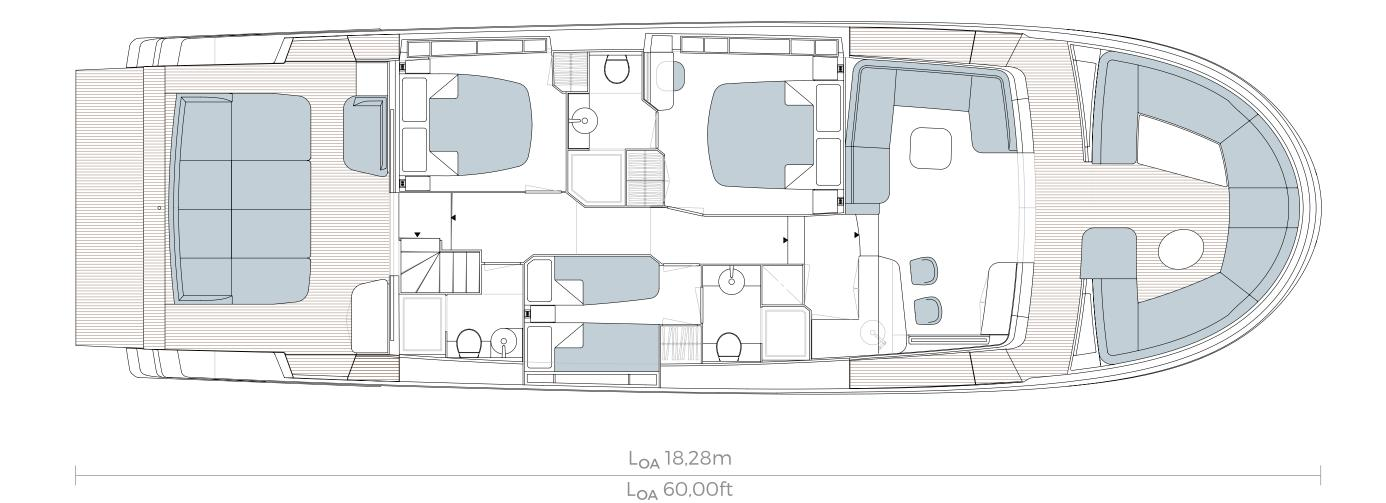
- · Retractable Bathing Platform
- · Tender Garage
- · Covertible Cockpit Beach Club Style
- · Double height Skylighted Main Lobby
- · Vip Cabin w/ bathroom and separate shower
- · Guest cabin w/twin beds, bathroom and separate shower
- · Owner's suite w/bathroom and separate shower
- · Panoramic Living Area with bar corner and direct access to the external Fore Living Area
- · Main Deck Cockpit on forward al fresco Living and Dining Area

- **Upper Deck** · Convertible Living into comfortable Dining Area for 8 guests
  - · Wide american style galley
  - · Wheelhouse Area w/double ergonomic pilot seats and companion panoramic chaise longue



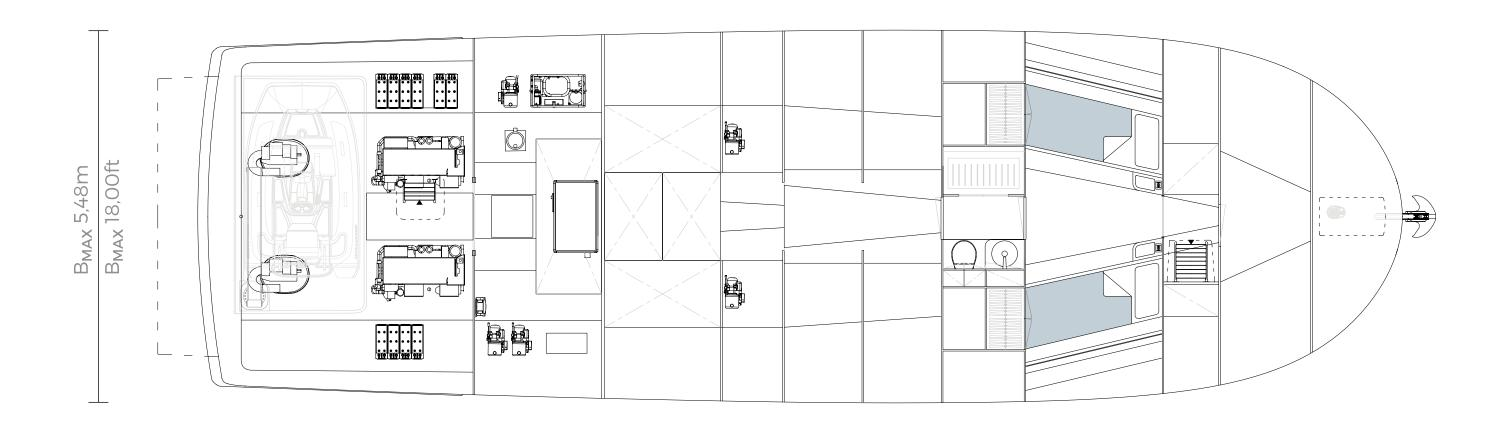
# **Upper Deck**

General arrangement



## **Main Deck**

General arrangement



## **Lower Deck**

General arrangement

















